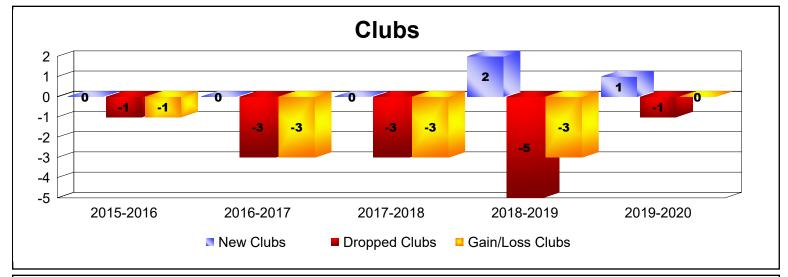
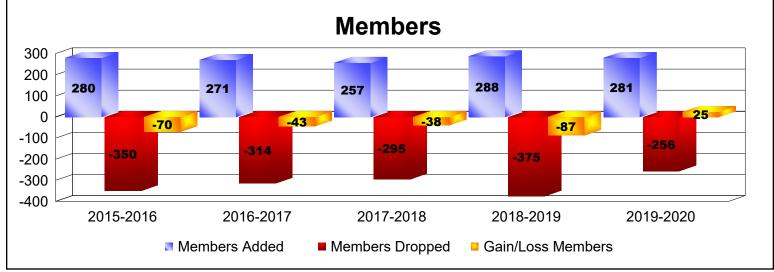
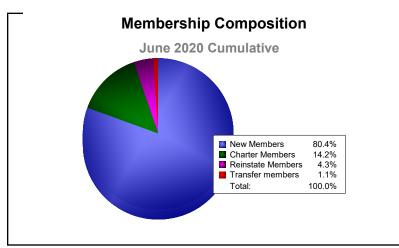
District 337 D

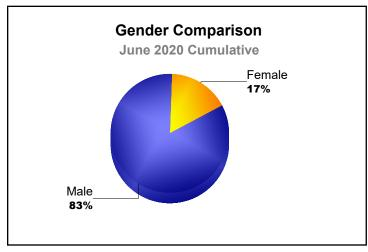
As of June 2020 Cumulative

Year	New Clubs	Dropped Clubs	Gain/ Loss Clubs	New Members	Charter Members	Reinstate Members	Transfer Members	Total Member Added	Total Members Dropped	Gain/ Loss Members
2015-2016	0	-1	-1	273	0	4	3	280	-350	-70
2016-2017	0	-3	-3	244	0	4	23	271	-314	-43
2017-2018	0	-3	-3	240	0	8	9	257	-295	-38
2018-2019	2	-5	-3	229	52	1	6	288	-375	-87
2019-2020	1	-1	0	226	40	12	3	281	-256	25
Average	1	-3	-2	242	18	6	9	275	-318	-43









MBR0065 Page 1 of 1 7/7/2020 3:43:57AM